



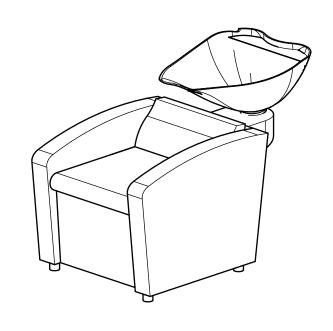
Triton Shampoo System

Model #5956

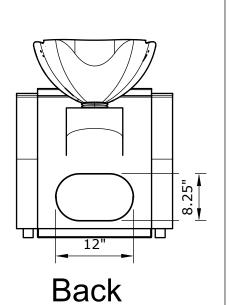
Drain size: 1 1/4" Tubular 39" Long Flexible Drain Line Hot/Cold Supply: 1/2" FIP Flow Rate 2GPM

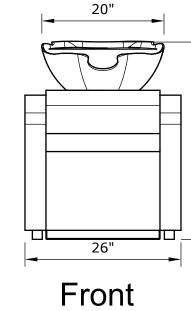
(Plumbable from floor or wall.)

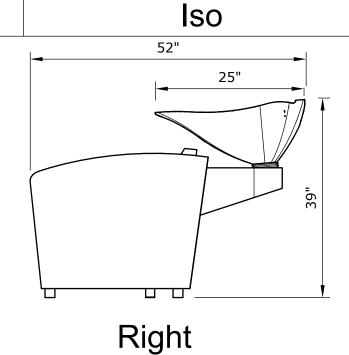
39"



Top









Triton Shampoo System

Model #5956

Drain size: 1 1/4" Tubular 39" Long Flexible Drain Line Hot/Cold Supply: 1/2" FIP Flow Rate 2GPM

(Plumbable from floor or wall.)

19" 9 1/2" Mounting hole is 6" from side of chair Mounting hole is 6" from side of chair

Unit must be mounted to the floor. Mounting bracket installed and concrete anchors are included.